嘉義縣國小低年級 課後英語班教學資源書



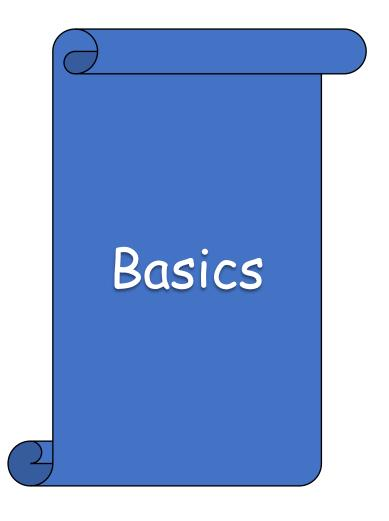
嘉義縣英語暨雙語教學資源中心 編製 111.10.05



Contents

	Book title	Grammar focus	Page
1	I Can Paint!	I can paint!	4
		I can paint a	
		• A in (a)	
		• A on (a)	
2	Billy to the Rescue	Oh no!	5
		Let's go!	
		Thank you.	
		• need	
3	Let's Be Friends	Oh my. Oh no. Oh dear.	6
		Make some friends.	
		Let's try!	
		So do I!	
		Let's be friends!	
		Do you like (to)?	
4	Busy Mother Hen	Will you go to with me?	7
		Yes, no, I'm busy.	
5	The Bee and the Elephant	Is this your?	8
		Yes, this is my	
		No, it's not.	
6	Egg	• (Not) my	9
		• (Not) our	
7	Up, Down & All Around	• Look	10
		• Turn	
8	I like to read	• I like to	11
		Who can I read to?	
		I can read to	_
9	Under My Bed	Under my bed	12
		Get some water	
		Oh my God!	
		What should I do?	
		Go back to sleep. The same of the state of the stat	
		• Turn on/off the light.	
10	Drown Down Drown Down	What do you soo?	1.4
10	Brown Bear, Brown Bear,	What do you see?	14
11	What Do You See?	• I see (a)	15
11	The Four Seasons	• In (season),	-
12	Always Be Nice	• Be	16
13	Little Goat	Don'tWhere are you?	17
13	Little Goat	Where are yourI am here.	1/
		• ranninere.	

14	Where is the Green Sheep?	• Where is?	18
		Here is	
15	The Three Little Kittens	Oh no!	19
		Help!	
16	Friends	My name is	20
		Their names are	
		My friend likes to	
17	Polar Bear, Polar Bear,	What do you hear?	21
	What Do You Hear?	• I hear	
18	Where's Spot?	Where is?	22
		Is he/she/it?	
19	Pony Brushes His Teeth	Just like	23
20	Counting Animals	 He/She/They want to 	24
21	Brave Bora	It's okay.	25
		• Let's go.	
		It's your turn.	
		 Let's come back. 	
22	Is There Anyone Like Me?	• I looked	26
		• I can	
		• I can't	
23	Malar's Big House	What do you need?	28
		Can you give me?	
24	Sani and Suri	• had a	29
25	Have You Seen Sundari?	Have you seen?	30
26	Bunty and Bubbly	I like to/love to	31
		 likes to/loves to 	
27	How Do Dinosaurs Say	Good night!	32
	Goodnight?	Turn off the light.	
		 Piggy back ride 	
28	Doing my Chores	I like to do my chores.	33
		Great job!	
		It was fun.	
		Have some fun.	
		Do your chores.	
29	The Lunker	• On, I/we	34
30	When I Grow Up	When I grow up, I want to be a	35



"Basics," "experienced" and "advanced" are the three terms used to divide the picture books into broad categories for this collection. The categories are based on the perceived difficulty of the language content. The following books are part of the first category.

I Can Paint! By Bel Richardson Paint Train Rain Spain Boat Goat Coat Feet Street Meet

■ I can paint!
 ■ I can paint a _____.
 ■ A _____ in (a) _____.
 ■ A _____ on (a) _____.

Description: This book is about objects, places and what one can do.

Activity Ideas:

Because the book is about objects, places and what one can do, it can be used to teach the basic vocabulary and some basic prepositions (where things are). It can also be used to help students learn how to say what they can and can't do.

Examples: I can draw. I can read. I can dance.

Students can also play games with prepositions. Teachers can use objects and ask students to say, "on" or "in" and other prepositions, (under, behind, etc.), can be taught if students are good at the game.

Key words like "can" should be stressed and emphasized when spoken.

Link:

http://freekidsbooks.org/wp-content/uploads/2022/04/I-Can-Paint FKB.pdf - Book (no video)

Billy to the Rescue				
	By Mamoloko	Selepe		
	Fire engine	• We	● Clean	
	● Fire	Another	Shiny	
We Week lee	Firefighter	Everyone	● Dirty	
Key Vocabulary	Animals		● Important	
	Plants		Need	
	People			

	Oh no!
Important Phrases	● Let's go!
	Thank you.
	• need

Description: This book is about a fire engine, (firetruck), that helps people.

Activity Ideas:

This book is for lower-level students. If students are at a higher level, they can practice using need.

Example: We need you. We need Billy.

Students can play games with images. Teachers can prepare pictures of animals, plants, people and fire. When the pictures are shown, students shout what category it is. If a picture of fire comes up, students should shout fire, stand up and pretend to call Billy.

Example: Picture of deer => Animal

Link:

 $\underline{https://www.bookspring.org/wp-content/uploads/2021/05/41354-billy-to-the-rescue.pdf - Book}$

https://www.youtube.com/watch?v=zX-iI7QQgQY - Video

Let's Be Friends				
By Murray Hunter				
	Friends	● Like		
	Seashells	Swim		
Key Vocabulary	Fish	● Try		
	Nobody			

	Oh my. Oh no. Oh dear.
	Make some friends
Important Phrases	● Let's try!
	● So do I!
	● Let's be friends!
	• Do you like (to)?

Description: This book is about a shark trying to make friends.

Activity Ideas:

This book is for both lower-level students and higher-level students. Lower-level students can focus on the nouns and verbs, but higher-level students can learn the phrases and maybe ask others about what they like.

Students can go around the room and say their names to each other. Then say, "Let's be friends!" Higher-level students can ask about what the other person likes.

Link:

https://www.dropbox.com/sh/0jvfvltst4d1y7j/AACZRtiyb9UqDjlJcV0V8JCUa?dl=0&preview=lets-be-friends en 20220529.pdf – Book

https://www.youtube.com/watch?v=TzXBSgmQVF0 - Video

Busy Mother Hen				
	By Phuangthana	Phetsavong	-	
	Mother	• Sits	● One	
	● Hen	Waits	● Two	
Wa Wasak Is	Eggs	Hatch	● Three	
Key Vocabulary	● Goat	Asks	● Four	
	• Fair	Busy	● Five	
	● Pig	• Нарру	● Six	
	• Cow			
	Chicks			

Grammar focus	•	Will you go to with me?
	•	Yes, no, I'm busy

Description: This book is about a hen that is waiting for her eggs to hatch.

Activity Ideas:

This book is for both lower-level students and higher-level students. Lower-level students can focus on the nouns and counting to six, and higher-level students can practice the grammar and count to larger numbers.

Teachers can prepare pictures with different animals and students can count how many there are.

Examples: Two goats
Three pigs

Link:

https://www.bookspring.org/wp-content/uploads/2020/10/36470-busy-mother-hen.pdf – Book

https://www.youtube.com/watch?v=gw9crHwvPBc - Video

The Bee and the Elephant				
	By Lon	ig Ravy	_	
	● Bee	● Lost	● Your	
	Elephant	● Find	My	
	Home	● Help		
Key Vocabulary	Nest	● Can		
	Bird	Cannot		
	Cave			
	Bat			
	Hive			

Grammar focus	• Is this your?
	Yes, this is my
	No, it's not.

Description: This book is about a bee that is lost and trying to find its home.

Activity Ideas:

This book can work for a variety of levels and students can practice the names of different animals and asking others about what is theirs. Teachers can prepare pairs of pictures and have students try to find the other student that has their matching pair. The pictures can be of animals, houses, books, etc.

Example: Student A - (picture of blue book) Is this your book? Student B – (same picture) Yes, this is my book.

Link:

 $\frac{\text{http://freekidsbooks.org/wp-content/uploads/2021/04/the-bee-and-the-elephant-RTR-FKB.pdf} - Book}{\text{RTR-FKB.pdf}} - Book}$

https://www.youtube.com/watch?v=zRr63g4wjTk - Video

Egg				
	By Mirna Lawrence			
	EggAlligator	• My		
	 Alligator 	● Our		
Key Vocabulary	Tortoise (turtle)	● Not		
	Penguin			
	Chicken			
	Ostrich			

Grammar Focus	• (Not) my
	• (Not) our

Description: This book is about an egg and several animals that wonder if it's theirs or not.

Activity Ideas:

This book is great for lower-level learners, but vocabulary can be added to increase the difficulty. Tortoise can be swapped for turtle if the word is too difficult for students to pronounce.

Students can apply the grammar patterns by saying what is and isn't in their possession. This can be done with objects or animals.

Key words like "my" and "our" should be stressed and emphasized when spoken.

Link:

http://freekidsbooks.org/wp-content/uploads/2021/03/egg-Bookdash-FKB.pdf - Book

https://www.youtube.com/watch?v=bhxay9zIhVI - Video

Up, Down & All Around				
	By T. Albert			
	● Learn(ed)	● Up		
	● Look	● Down		
,,,,,,,,,,,,,,,,,,,,,,,,,,,,,,,,,,,,,,,	● Know	All around		
Key Vocabulary	• See	● Open		
	● Safe	Wrong		
	● Free	Right		
	• Kite	● Left		
	● Turn	● Into		
	Puddle			

Grammar Focus	•	Look
	•	Turn

Description: This book has a child talking about the importance of looking around and being careful.

Activity Ideas: This book can be used to introduce some TPR games for students using the grammar and is probably better suited for lower-level English learners. Students can be asked to look and turn in certain directions. They can also practice directions with hand gestures and moving to different parts of the classroom.

Link:

https://monkeypen.com/blogs/news/up-and-down-and-all-around-free-children-book - Book

https://www.youtube.com/watch?v=YHaYL7yh0tg - Video

I like to read				
	By Letta Machoga			
	● Like	● Who		
	● Read	Sister		
Key Vocabulary	Asleep	Mother		
	Busy	Grandmother		
		Grandfather		
		Myself		
Grammar Focus	Grammar Focus ■ I like to			
	● Who	• Who can I read to?		
	● I can r	ead to		

Description: This book is about a child that likes to read and looks for his family members.

Activity Ideas: This book is well-suited for lower-level learners. The grammar patterns can be used to help students learn to talk about what they like and who they can read to in their family. If students are struggling with the grammar, they can focus on learning the vocabulary for family members.

Students can be given a sheet of paper that they can't look at with a family member written on it. Other students can act out that family member and the student holding the sign has to guess what the word is.

Link:

https://roop.org.au/wp-content/uploads/2020/05/I like to read.pdf - Book

https://www.youtube.com/watch?v=tUBU8lc Udo - Video

Under My Bed By Anupa Lal Wake up Night Looking Thirsty **Key Vocabulary** Call Water Roar(s) Slippers Sleep Tiger Stand(ing) Door Yellow Pull(s) Black Scared Dream Sweater **Buttons** Jungle

	Under my bed
	Get some water
Important phrases	Oh my God!
	What should I do?
	 Go back to sleep.
	● Turn on/off the light.
	What happened?

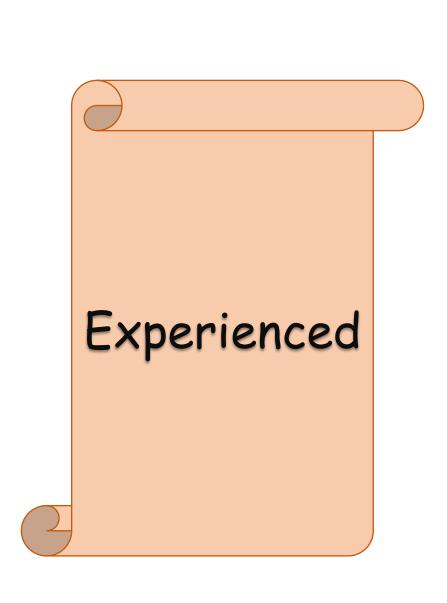
Description: This book is about a young child that is scared of the dark and what is under his bed.

Activity Ideas: This book can be used to teach students some classroom English through both the vocabulary and phrases. TPR games like Simon Says can be played to drill and reinforce the words/phrases for learners.

Link:

<u>http://freekidsbooks.org/wp-content/uploads/2021/08/under-my-bed-pratham-FKB.pdf</u> - Book

https://www.youtube.com/watch?v=AS t6Ysumwc - Video



"Basics," "experienced" and "advanced" are the three terms used to divide the picture books into broad categories for this collection. The categories are based on the perceived difficulty of the language content. The following books are part of the second category.

Brown Bear, Brown Bear, What Do You See?

By Bill Martin Jr

	● Brown	● Bear	Teacher
	● Red	Bird	Children
	Yellow	Duck	● You
	Blue	Horse	• 1
Key Vocabulary	● Green	● Frog	
ney recase and y	Purple	● Cat	
	White	● Dog	
	Black	Sheep	
	White	Goldfish	
	● Gold		

Grammar Focus	What do you see?I see (a)

Description: This book is about animals and colors.

Activity Ideas:

Because the book is about two separate concepts, it can be used to teach two different sets of vocabulary.

The grammar is great to have students respond to the question. When teaching colors, the teacher can ask students, "What do you see?" and students can respond with, "I see (red, blue, etc.)." This same pattern can be used to introduce animals.

Key words like "see" should be stressed and emphasized when spoken. Teachers should check for comprehension on these words and use body language.

Links:

https://www.yonkerspublicschools.org/cms/lib/NY01814060/Centricity/Domain/162 1/Brown%20Bear%20Book.pdf – Book

https://www.youtube.com/watch?v=WST-B8zQleM - Video

The Four Seasons				
	By Pam	Bull		
	• Four	Puddle(s)	Play	
	Seasons	Beach	● Come(s)	
	Spring	Trees	Lose	
	Summer	Leaves	Make	
Key Vocabulary	• Fall	Face	Longer	
ncy rocasaiary	Winter	Pumpkins	Shorter	
	Rain	Wind	● Fun	
	● Hot	Snow		
	● Cool			

Grammar Focus	• In <u>(season)</u> ,

Description: This book is about the four seasons and what each one is like.

Activity Ideas:

This book can be for lower-level and higher-level students. If students are at a lower level, they can focus on learning the seasons and some nouns. For higher-level students, they can learn verbs.

Students can also play games with the seasons. Pictures of the seasons could be posted on the board and children can compete to pick the season that the teacher says (flyswatter).

Teachers can adjust the game by describing the season instead of saying the word.

Example: Hot => summer Snow => winter

Link:

https://www.pgcxhy.com.cn/files/images/reading/The%20Four%20Seasons.pdf
- Book

https://www.youtube.com/watch?v=ATNDGd 5epM - Video

Always Be Nice						
	By Danielle Bruckert					
	•	Goat	•	Always	•	Nice
	•	Cow	•	Don't	•	Kind
	•	Penguin	•	Left out	•	Others
	•	Zebra	•	Think	•	Feel
Key Vocabulary	•	Walrus	•	Use	•	Feelings
ncy rocabalary	•	Нірро	•	Help out	•	Mean
	•	Moose	•	Sharing is	•	Words
	•	Bear		caring	•	You
	•	Panda	•	Please		
	•	Cat	•	Forget		
			•	Thank you		

Grammar Focus	● Be
	● Don't

Description: This book is about how to treat others.

Activity Ideas:

This book can be for lower-level and higher-level students. If students are at a lower level, they can focus on learning the animal names and only the more basic phrases. For higher-level students, they can learn the all phrases.

Students can also play games with the animals. Pictures of the animals could be posted on the board and children can compete to pick the animal that the teacher says (flyswatter).

Link:

http://freekidsbooks.org/wp-content/uploads/2022/08/FKB Learn-Sight-Words-Print friendly-Always Be Nice-VZ.pdf - Book

https://www.youtube.com/watch?v=T Fj8oLIsN0 - Video

Little Goat						
	By Mirna Lawrence					
	● Goat	● Little	● Look			
	Grass	Sweetest	Gurgled			
	Sky	Above	Listen			
Key Vocabulary	River	Below	Answer			
	Song	● Didn't	Called			
ncy rocabalaly	Bird	Further	Walked			
	Mother	● Far	Moved			
	Bridge	Across	Found			
	Blue	Gently	Wondered			
			Asleep			
			● Lost			
			Lost			

Grammar Focus	Where are you?
	I am here.

Description: This book is about a goat that wanders around.

Activity Ideas:

This book can be for lower-level and higher-level students. If students are at a lower level, they can focus on learning nouns related to the environment. For higher-level students, they can learn the prepositions and verbs.

Students can play games with a map. Teachers can ask, "Where are you?" Students can then point to different part of the map and say, "I am here." Higher-level students can also say the name of the area, like river or bridge.

Link:

https://www.dropbox.com/sh/dokopjhcbv2239m/AAC38pBSGrihKQ-QFxKCvcP1a?dl=0&preview=little-goat english 20170208.pdf – Book

https://www.youtube.com/watch?v=noRp3dWwJGc - Video

Where is the Green Sheep? By Mem Fox Sheep Scared Up Red Down Brave Bed Band Near Bath Clown Far Thin Sun Moon **Key Vocabulary** Wide Rain Star Swing Car Asleep Slide Train Green Wind Wave Where is ? **Grammar Focus** Here is _____. **Description:** This book is about different kinds of sheep as you search for the green sheep. **Activity Ideas:** This book has basic grammar, but it was a wide range of vocabulary, so it is better for higher level students. Teachers can have pictures of the different kinds of sheep and ask, "Where is the sheep?" Students can then pick the picture and respond with, "Here is the _____ sheep." Since there is so much vocabulary, teachers should split the vocabulary into sections and review the vocabulary in parts before playing each section. Link: (no book/pdf available)

https://www.youtube.com/watch?v=UENGZMqaW1g - Video

The Three Little Kittens				
	By Chou Chinith			
	● One	● Little		
	Day	● Big		
	Three	Meet		
Key Vocabulary	Kittens	Scared		
	● Dog	• Run (ning)		
	Bird	Follow(s)		
	Boy	Faster		
	Wood	● Long		
	Friend	Trouble		
		● Cry		
		Surprise		
		• New		
Grammar Focus	Oh no!			
	● Help!			

Description: This book is about kittens that get scared and run away from a dog.

Activity Ideas:

This book may be better suited for lower-level students. Students can practice counting animals. TPR and Simon Says, (Teacher Says), could work with this book. Students could run in place when the teacher says "run" and they could run faster when the teacher says, "faster." Student can also hide under their desks when they hear "scared" and they could shout for help when they hear "cry."

Links:

https://data.booksie.org/room-to-read/36641-the-three-little-kittens.pdf - Book

https://www.youtube.com/watch?v=7ON55pdz wE - Video

Friends				
By Hlengiwe Zondi, Zimbili Plamini				
	● Name	Soccer		
	Friends	● Swim		
Wa Wasak Isr	• 1	● Hide-and-seek		
Key Vocabulary	My	● Read		
	Me	Play		
	● Their	● Come		
Grammar Focus	My na	My name is		
	● Their r	• Their names are		
• My friend likes to				

Description: This book is about friends and what they like to do.

Activity Ideas:

This book is suitable for many levels of English learners. The vocabulary is relatively simple, but some of the grammar is a little advanced. Students can practice introducing themselves and their friends if they are capable and picture flashcards can be used if students need to practice the vocabulary first.

Link:

https://freekidsbooks.org/wp-content/uploads/2020/08/friends-asb-FKB.pdf - Book

https://www.youtube.com/watch?v=LUDpizkF4IQ - Video

Polar Bear, Polar Bear, What Do You Hear? By Bill Martin Jr. Polar Bear You Lion My Hippopotamus Hear **Key Vocabulary** Flamingo Ear Zebra Boa constrictor Elephant Leopard Peacock Walrus Zookeeper Children What do you hear? **Grammar Focus**

Description: This book is about the sounds that different animals make.

Activity Ideas: This book has some difficult words, but it can still be fun for younger students. An activity they might enjoy would involve the grammar structures. Teachers could play an audio clip of an animal and then ask students what they hear. Then, students practice the animal names by responding.

I hear

Ex. (audio of elephant) Teacher: "What do you hear?" Students: "I hear an elephant."

Link:

https://w3.ric.edu/sherlockcenter/dsi/polarbear.pdf - Book

https://www.youtube.com/watch?v=U1jVmqddSVI - Video

Where's Spot?				
	By €rie Ħill			
	Behind	• Door		
	Inside	● Clock		
Wass Valaah salam s	● In	Piano		
Key Vocabulary	Under	Stairs		
		Wardrobe		
		● Bed		
		● Box		
		● Rug		
		Dinner		
•				
Grammar Focus	• Where	is?		
• Is he/she/it?		ne/it?		

Description: This book is about a dog trying to find her puppy.

Activity Ideas: This book can be used to teach both higher and lower-level students. There are only a few prepositions, so students can learn the vocabulary through pictures and TPR games. Simon Says could be used for this book. Teachers can add objects to the vocabulary if necessary.

Ex. Simon says, "Under the desk."

Students can then hide under their desks.

If learners are more advanced, they can practice the grammar patterns through picture scenarios.

Link:

https://fliphtml5.com/qetzo/vtul/basic - Book

https://www.youtube.com/watch?v=-gMQZpFUpW0 - Video

Pony Brushes His Teeth				
	By Michael Pahl			
Key Vocabulary	PonyTeeth (tooth)ToothbrushWater	Eat(s)BrushPicksSqueeze(s)		
	ToothpasteMouth	Up and downRound and roundSpit(s)		
Grammar Focus • Just like				

Description: This book is about brushing your teeth.

Activity Ideas: This book can be used to teach young learners good habits in English. Students should know the general process, so teaching English may be easier than other vocabulary words. Students can be asked to mimic the process and TPR games can be used to check for understanding.

The grammar pattern can be used to extend the learning and be connected to other types of activities. Students can say they are just like a variety of different people.

Link:

(Book is unavailable) - Book

https://www.youtube.com/watch?v=FGx_JPwsaXQ - Video

Counting Animals By Clarg Verbeek, Thembani Pladla, Zangle Buthelezi Numbers (1-9) Water Elephant(s) Drink Giraffe(s) Walk(ing) **Key Vocabulary** Buffalo(es) Run(ning) Bird(s) Swim(ming) Antelope(s) Afraid With Warthog(s) Zebra(s) Frog(s) Fish Lion

Grammar Focus ● He/She/They want to _____.

Description: This book is about counting animals that are trying to drink water.

Activity Ideas: This book can be used for both higher and lower-level learners. Students can learn how to count animals through pictures and they can practice verbs if they are ready. The grammar focus can be used for the verbs.

Ex. "He wants to run."

Students can also listen and follow along to the Walking Walking Hop Hop Song – by the Kiboomers. This can be a fun way for them to practice verbs.

Walking Walking Hop Hop Song:

https://www.youtube.com/watch?v=r6cJB7k6eEk

Link:

https://freekidsbooks.org/wp-content/uploads/2020/01/FKB-Stories-counting-animals.pdf - Book

https://www.youtube.com/watch?v=e5WGiHTfk5E - Video

Brave Bora				
	By Edna Gicovi			
Key Vocabulary	 Clinic Stuffed monkey Needles Injection Lollipop Doctor Superhero 	 Sitting Sleeping Hurt Healthy Scared Tomorrow Brave 		
		Smile(s)Sting(s)		

It's okay.
Let's go.
It's your turn.
Let's come back.

Description: This book is about a child that is scared of getting a shot but stays brave.

Activity Ideas: Although this book has some harder vocabulary, students should be able to understand the story through the pictures and being taught a couple of the key words. For an activity, students can role-play and practice the important phrases as they pretend to give each other shots.

Link:

http://freekidsbooks.org/wp-content/uploads/2022/03/brave-bora BookDash-FKB.pdf - Book

https://www.youtube.com/watch?v=O_auID9k_54 - Video

Is There Anyone Like Me? By Fred Strydom Wonder lacktriangleAnother Somewhere Same Look(s) Curls **Key Vocabulary** Talk(s) Someone Eyes Laugh Can Ears Can't Park Everywhere Trees **Behind** Face Around Place Special Up Down

● I can't _____.

Description: This book is about a young donkey that is wondering if it is unique.

I looked _____.

I can _

Activity Ideas: The language in this story is a bit more advanced, but the vocabulary can be grouped into more basic levels. Students can practice naming parts of the body and the directions through the grammar pattern. If learners are advanced enough, they can practice using "can" and "can't."

Students can be given cut-out pieces of different parts of a face and practice the vocabulary by putting the right parts on the board when the teacher calls out the word.

Ex. Teacher: "Eyes"

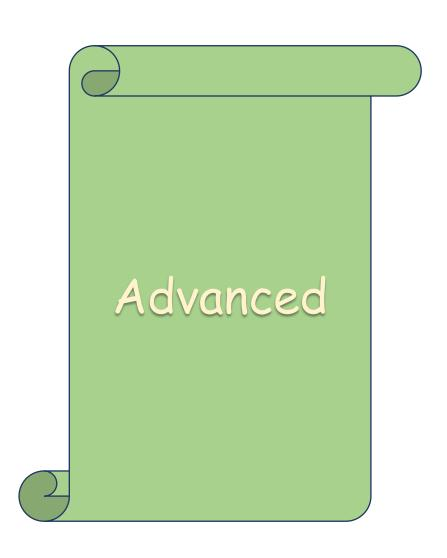
Grammar Focus

Students then grab some pieces of paper that have eyes on them and put it on the face that is on the blackboard.

Link:

https://freekidsbooks.org/wp-content/uploads/2019/11/FKB-Kids-Stories-Is-There-Anyone-Like-Me.pdf - Book

https://www.youtube.com/watch?v=thNAr7UN3wY - Video



"Basics," "experienced" and "advanced" are the three terms used to divide the picture books into broad categories for this collection. The categories are based on the perceived difficulty of the language content. The following books are part of the third category.

Malar's Big House			
By Thirupurasundari Sevvel			
	● Today	● Big	● Build
	House	High	● Use
	● These	Wide	Stacks
Key Vocabulary •	Tumblers	Down	● Fall
	Kitchen	● Up	Thinks
	● Roof	Shiny	Tries
	Coconut	● Half	● Like
	Palace		
Grammar Focus ● What do you need?		eed?	
		• Can you give m	ie?

Description: This book is about a child that is trying to build a model house.

Activity Ideas:

This book is probably better for higher-level students. Students can be given a couple of pictures and ask each other for certain items by using the vocabulary. If students are not at a higher level, they can still practice some of the vocabulary through TPR.

Students can also be asked to build their own mini houses if there are enough materials available.

Link:

http://freekidsbooks.org/wp-content/uploads/2021/05/malar-s-big-house-Pratham-FKB.pdf – Book

https://www.youtube.com/watch?v=aZlJXdjJSUE - Video

Sani and Suri By Shilpi Pradhan • Cat Small Loved Name Inside Playing Home Outside Looked School Up Find Meet House Down **Key Vocabulary** Courtyard Big See **Upstairs** Tiny Searched **Downstairs** Black Cry Street White Tree Fat Thin Long Short Clean Dirty

Description: This book is about a child that trying to find their cat.

Activity Ideas:

This book is probably better for higher-level students, but contains many adjectives that all students can practice. Students can practice the grammar pattern by saying different names and what type of cat someone had.

lacktriangle

had a

Example: John had a clean cat.

Grammar Focus

Link:

https://data.booksie.org/room-to-read/58698-sani-and-suri.pdf - Book

https://www.youtube.com/watch?v=Ulv5oiKk6vo - Video

Have You Seen Sundari?			
By Aindri C			
● Green	● Hide		
Water lilies	Among		
Sky flowers	Between		
● Cat	With		
Crabs	● In		
Mangrove	Inside		
● Water			
Nest			
	By Aindri C Green Water lilies Sky flowers Cat Crabs Mangrove Water		

Grammar Focus	Have you seen?

Description: This book is about a pet that is hiding and the owner is trying to find it.

Activity Ideas:

This book may be better for more advanced students. Lower-level students can still be taught the nouns and the concept of hide. Teachers can have students play a teacher-led Hide-and-Seek game.

Students can put their heads down on their desk so they don't see anyone else. The teacher can pick one student to go hide. Then ask the students, "Have you seen (name of student)?" Students can look and point when they find the student. Teachers can also use this as a chance to teach students the words, "here" and "there."

Link:

http://freekidsbooks.org/wp-content/uploads/2021/06/have-you-seen-sundaripratham-FKB.pdf - Book

https://www.youtube.com/watch?v=IAPyuEjBFNQ - Video

Bunty and Bubbly		
	By Sorit Gupto	
	Butterflies	Play
	Birds	Make
	Paper	Clean up
Key Vocabulary	Boats	Scream(s)
	Sand	Attack(ing)
	Castle	Chase(d)
	Home	Run(s)
	Soap(s)	● Use
	● Dream	Brush
	● Germ	Scrub
	Army	

Grammar Focus	I like to/love to
	 likes to/loves to

Description: This book is about a child that does not like to shower.

Activity Ideas:

This book has vocabulary that is suitable for lower-level learners and grammar that is useful for those at a higher level. Students can play picture games like "flyswatter" to practice vocabulary and if they are more advanced, they can practice saying what they like/love to do. They can also talk to their classmates and then introduce each other by talking about what their partner said.

Link:

http://freekidsbooks.org/wp-content/uploads/2021/06/bunty-and-bubbly-pratham-FKB.pdf - Book

https://www.youtube.com/watch?v=LUDpizkF4lQ - Video

How Do Dinosaurs Say Goodnight?

By Jane Yollen & Mark Teague

Dinosaur lacktriangleGood night Light Turn off Tail Slam **Key Vocabulary** Teddy bear Pout Feet Throw Floor Stomp Neck Roar Swing Side to side Mope Sigh Cry Kiss Hug

	•	Good night!
Important phrases	•	Turn off the light.
	•	Piggy back ride

Description: This book is about dinosaurs saying goodnight and how children should not pout when it is bedtime.

Activity Ideas: This book has some harder vocabular, but it can still be suitable for younger children and lower-level learners. Some of the actions/verbs can be taught through TPR games and teachers can have students practice phrases for different times of day to make sure they understand that "good night" is for bedtime.

Link:

https://pubhtml5.com/pwqf/zxdj/How Do Dinosaurs Say Good Night/ - Book

https://www.youtube.com/watch?v=ehd2rwG OCs - Video

Doing my Chores			
	By T. Albert		
	Chores	• All	
	Important	● Most	
	Game	● A lot	
Key Vocabulary	Yesterday	● A few	
	Laundry	● None	
	Hiding	Sometimes	
	Dresser	● Need	
	● Park ● Help		
● Fun ● Done			

	I like to do my chores.
Important Phrases	● Great job!
	It was fun.
	 Have some fun.
	Do your chores.

Description: This book is about the importance of doing chores and helping out around the house.

Activity Ideas: This book has some advanced grammar patterns that may be difficult for young learners to fully understand, but by focusing on some phrases and general vocabulary, students should be able to grasp the main ideas.

Students can practice describing quantity with pictures and colors by pre-teaching a simple question format. "How many are _____?"

Ex. (Picture of dogs) Teacher: "How many dogs are red?"

Students: "All, most, etc."

Link:

https://monkeypen.com/blogs/news/doing-my-chores-free-children-book - Book

https://www.youtube.com/watch?v=Q5cHSoARvuo - Video

The Lunker					
	By T. Albert				
	Monday	Fishing (fished)			
Key Vocabulary	Tuesday	Caught (catch)			
	Wednesday	● Sad			
	Thursday	Different			
	Friday	Another			
	Saturday	● Rest			
	Sunday	● Tried (try)			
	Spot	● Bait(ed)			
	Lake	● Cast			
	River	● Tug			
	● Hook	Amazed			
		I			
Grammar Focus	s • On	, I/we .			

Description: This book is about a son that goes fishing with his father.

Activity Ideas: This book is more appropriate for higher-level language learners due to the harder vocabulary. The grammar can be used to help students learn how to talk about what they did on certain days of the week. If this is too difficult for students, then the days of the week and other vocabulary can be practiced in isolation.

Link:

https://monkeypen.com/blogs/news/the-lunker-free-children-book - Book

https://www.youtube.com/watch?v=9B3FhCyYrQ4 - Video

When I Grow Up			
By Michele Fry			
	Grow up	● Want	
	Dance(r)	Stage	
	Firefighter	● Fire	
Key Vocabulary	Put out	Sick	
	Nurse	Band	
	Musician	● Cars	
	Mechanic	Tractors	
	Teach(er)	● Fix	
	Soccer (player)	● Read	
	Astronaut	Write	
	Chef	Score	
	 Make food 	● Goal	
		● Fly	
		Moon	
		Choose	

Grammar Focus	•	When I grow up, I want to be a
		·

Description: This book is about a child talking about different jobs that she would like to have when she grows up.

Activity Ideas: This book should be suitable for a variety of levels. Students can start off learning the names of different jobs and then some of the words associated with them. They can then practice the grammar by saying what they want to be when they grow up and they can make cards/posters with drawings to introduce themselves and their dreams.

Link:

https://freekidsbooks.org/wp-content/uploads/2019/11/FKB-Stories-When-I-Grow-Up.pdf - Book

https://www.youtube.com/watch?v=ebk 5dB3mOg - Video